



DISCRIPTION

FEATURES

Flat-top for Pick & Place Very low DC Resistance Low Profile

OPTIONS

Tape & Reel is Standard Bulk Packing Available for smaller quantites Tolerance: K=10% ; M=20% is Standard

APPLICATIONS

Ideal for High Current, Low Voltage DC - DC Converters Designed for 3,3V Microprocessor

PHYSICAL CHARACTERISTICS

- Open Circuit Inductance Test Parameters : 100KHz , 250Vrms, 0,0 Adc.
- RMS current for an approximate ∆T of 40°C at an ambient temperature of 85°C
- Peak current for approximately 30% rolloff
- DCR limits 20°C
- Operating Temperature : -40°C to +85°C

ELECTRICAL SPECIFICATIONS

Properties	Test conditions		Value	Unit	Tol.
Inductance		L	15	μH	see Site 2
Q factor		Q			min.
DC-resistance		DCR typ.		Ω	typ.
DC-resistance		DCR max.	0,1747	Ω	max.
Self-Res. Freq.		SRF		MHz	min.
Test-Freq.				MHz	
Rated Current		IRMS	1,20	Α	max.
Saturation Current		I SAT	1,50	Α	max.

 This electronic component is meant to be used in general electronic equipment. Before the incorporation of this component into any equipment with higher and more reliable requirements such as aviation, aerospace, submarine, nuclear control, transportation, transportation signal, disaster prevention, medical, public information network, etc. or if there is a possibility of injuries or damages to the human body, Edcon 					SMT HIGH CURRENT INDUCTOR			
-Components must be informed before the stage of design-in. Evaluation checks for safety have to be					Part No.:	S23	3001-150	
performed on each electronic components used in electrical circuits that require high safety and reliability functions.						Customer:		
DRW:	Chang	CHKD	Young	MATL:	Chu Chi	DATE		17.06.2009
APPD:	Pong			FINISH	Vienna	Sheet		1 from 2

Copyright by EDCON-COMPONENTS

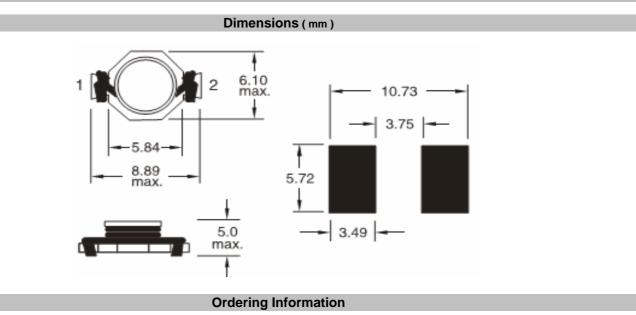
www.edcon-components.com

email: info@edcon-components.com





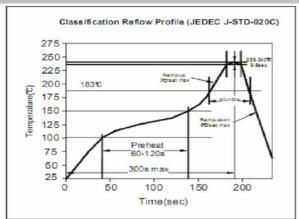
TECHNICAL INFORMATIONS



Serie and Range S23001-150

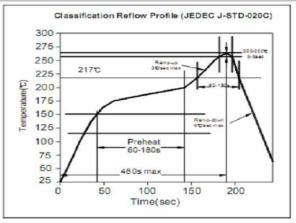
Tolerance	ROHS	Packing		
М	R	TR		
K = 10%	R = ROHS	BU = Bulk Ware		
M = 20%	N = non ROHS	TR = Tape Reel		

Soldering Profile for Lead Free Soldering 235-240°C



www.edcon-components.com

Soldering Profile for Lead Free Soldering 255-260°C



 This electronic component is meant to be used in general electronic equipment. Before the incorporation of this component into any equipment with higher and more reliable requirements such as aviation, aerospace, submarine, nuclear control, transportation, transportation signal, disaster prevention, medical, public information network, etc. or if there is a possibility of injuries or damages to the human body, Edcon 					SMT HIGH CURRENT INDUCTOR		
-Components must be informed before the stage of design-in. Evaluation checks for safety have to be performed on each electronic components used in electrical circuits that require high safety and reliability					Part No.:	S23001-150	
functions.					Customer:		
DRW:	Chang	CHKD	Young	MATL:	Chu Chi	DATE	17.06.2009
APPD:	Pong			FINISH	Vienna	Sheet	2 from 2

Copyright by EDCON-COMPONENTS

email: info@edcon-components.com